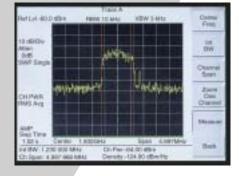


Accurate | Rugged | Easy to use - Powerful Spe

The Anritsu Spectrum Master MS2711D provides ultimate measurement flexibility in a package that is ruggedized for field environments and light enough for mobile applications. Unlike traditional spectrum analyzers, the MS2711D features a rugged, ultra-lightweight, battery-operated design that allows users to conduct spectrum analysis measurements – anywhere, anytime.

With the MS2711D, you can locate, identify, record, and solve communication systems problems quickly and easily, and with incredible accuracy. Whether you are installing, maintaining, or troubleshooting, the MS2711D provides exceptional performance combined with ease-of-use and broad functionality – making it a perfect solution for conducting field measurements in the 100 kHz to 3.0 GHz frequency range. For instance, it is perfect for locating the source of interfering signals.



Rugged and Reliable

Because the MS2711D was designed specifically for field environments, it can easily withstand the day-to-day punishment of field use. The analyzer is almost impervious to the bumps and bangs typically encountered by portable field-based equipment.

Easy-to-Use

At less than five pounds, the MS2711D is the lightest fully-functional spectrum analyzer available. Operation is straightforward; measurements are obtained through a menudriven user interface that is easy to use and requires little training. The LCD display is large and high-resolution, making interpreting test results easy and quick. Displays are available in either monochrome or color (option 3).

A full range of marker capabilities — such as peak, center, and delta functions — give users fast and comprehensive analysis of displayed signals. Limit lines simplify amplitude measurements, allowing users to create quick, simple, pass/fail tests. Frequency, span, and amplitude functions are easily configured for optimum performance. Used together with the Save Setup feature, these functions make testing easier and faster for users of all experience levels.

ctrum Analysis For Field Applications

Options

The MS2711D's capabilities expand to meet your needs. Available options include a color display (option 3) for crisper trace representations in indoor lighting, a built-in bias tee (option 10) for biasing amplifiers under test, a frequency converter controller module (option 6) to drive Anritsu frequency extension modules, an internal signal source (option 21) for transmission measurements, and an internal power meter (option 29) for accurate power measurement.

Powerful Trace Management

The unit's internal memory stores up to ten test setups and 200 measurement traces. The stored data can be easily downloaded to a personal computer (PC) or a printer via an RS-232 serial cable. A notebook computer can be used with the RS-232 interface for automated control and data collection in the field. Handheld Software Tools™ is a powerful data analysis software that comes with every MS2711D. This software allows you to print professional reports for your customers documenting your measurements and saving the traces for future comparison.



To meet the challenges of today's wireless systems, the revolutionary MS2711D handheld spectrum analyzer incorporates a pre-amp which increases the analyzer's sensitivity and dynamic range, and improves measurement time. The built-in pre-amp makes the MS2711D particularly effective in measuring low-level signals.

The handheld spectrum analyzer's sensitivity is ≤ -135 dBm (100 Hz RBW; full span). With the preamplifier turned on, the MS2711D can identify and make measurements on low-level signals much faster than previously possible.

+43 dBm Maximum Safe Input Level

Unlike any other spectrum analyzer on the market today, the MS2711D can tolerate an input signal of +43 dBm (20 watts) – without damage. You can be assured that the MS2711D can survive in even the toughest RF environments.



Light Weight

Weighing less than five pounds fully loaded including a NiMH battery, this fully functional handheld spectrum analyzer is light enough to take anywhere, including up a tower.

One Button Measurements

The MS2711D has dedicated routines for one-button measurements of field strength, channel power, occupied bandwidth, Adjacent Channel Power Ratio (ACPR), C/I, and interference analysis. These are increasingly critical measurements for today's wireless communication systems. The simple interface for these complex measurements significantly reduces test time and increases analyzer usability.



Fast Sweep Speed

The MS2711D can do a full span sweep in \leq 1.1 seconds, and sweep speed in zero span can be set from less than 50 μ s up to 20 seconds. This is faster and more flexible than any portable spectrum analyzer on the market today, simplifying the capture of intermittent interference signals.

AM/FM/SSB Demodulator

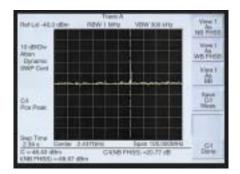
A built-in demodulator for AM, narrowband FM, wideband FM and single sideband (selectable USB and LSB) allows a technician to easily identify interfering signals.

Dynamic Attenuation

With Dynamic Attenuation enabled, the MS2711D automatically activates or de-activates the built-in preamplifier according to the overall input signal amplitude. Dynamic attenuation tracks the input signal level, automatically adjusting the attenuation level to protect the MS2711D in situations of high RF signal levels, or enhancing the instrument's sensitivity in situations of low-level RF signal input.

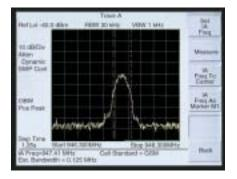
Transmission Measurement (option 21)

An optional built-in 25 MHz to 3 GHz signal source provides the capability to measure loss or gain of two-port devices such as filters, cables, attenuators and amplifiers.



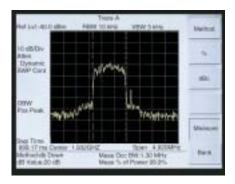
Carrier to Interference Measurement

As more 802.11 access points are installed, there will be an increasing level of interference in the 2.4 GHz band occupied by this service and other devices such as cordless telephones. This measurement capability makes it simple for an access point installer to determine if the level of interference is sufficient to cause difficulty for users in the intended service area, and can show the need to change to another access channel.



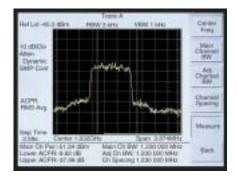
Interference Analysis

The MS2711D can provide assistance in identifying signal types from cellular sites. If you are plagued by an unknown signal, you simply enter the frequency of the signal of interest as the "IA Frequency" and press "Measure." The instrument looks at the bandwidth and skirt shape and, if the signal is of a known type, it gives the name of the air interface standard (e.g., 1250 kHz CDMA) and the measured bandwidth of the signal. If the signal isn't a cellular signal, it simply gives the bandwidth.



Occupied Bandwidth

This measurement calculates the bandwidth containing the total integrated power occupied in a given signal bandwidth. There are two different methods of calculation depending on the technique used to modulate the carrier. The user can specify percent of power or the "x" dB down point, where "x" can be from 3 dB to 120 dB below the carrier.




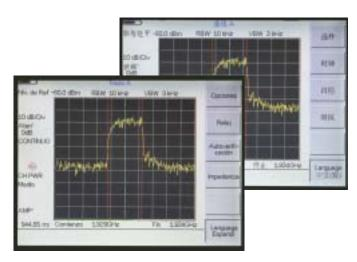
Adjacent Channel Power Ratio

A common transmitter measurement is that of adjacent channel leakage power. This is the ratio of the amount of leakage power in an adjacent channel to the total transmitted power in the main channel. This measurement is used to replace the traditional two-tone intermodulation distortion (IMD) test for system non-linear behavior

The result of an ACPR measurement can be expressed either as a power ratio or a power density. In order to calculate the upper and lower adjacent channel values, the MS2711D allows the adjustment of four parameters to meet specific measurement needs: main channel center frequency, measurement channel bandwidth, adjacent channel bandwidth and channel spacing. When an air interface standard is specified in the MS2711D, all these values are automatically set to the normal values for that standard.

Spectrum Master – Fast, Accurate, Repeatable, Portable Spectrum Analysis





The MS2711D features local language graphical user interface support in English, Chinese, Japanese, French, German, and Spanish.

The FCN4760 is a block down converter for the 4.7 to 6.0 GHz frequency range. Is is designed to work with an Anritsu Spectrum Master MS2711D equipped with Option 6.

of wireless communications systems. An internal speaker and jack

This converter is primarily intended for field use by fixed wireless engineers who are responsible for the design, deployment and optimization of 802.11a networks. It is also used to conduct interference analysis measurements to determine the level of interference and locate the sources of interference.

Specifications

Frequency

Frequency Range: 100 kHz to 3.0 GHz (tuneable to 9 kHz)
Frequency Reference: Aging: ±1 ppm/yr, Accuracy: ±2 ppm

Frequency Span: 10 Hz to 2.99 GHz in 1, 2, 5 step selections in auto mode, plus zero span

Sweep Time: ≤1.1 sec full span; ≤50 µsec to 20 sec selectable in zero span Resolution bandwidth (–3 dB width): 100 Hz to 1 MHz in 1-3 sequence, ±5% Video bandwidth (–3 dB): 3 Hz to 1 MHz in 1-3 sequence, ±5% typical

SSB Phase Noise (1 GHz) at 30 kHz Offset: ≤-75 dBc/Hz

Spurious Responses Input Related: ≤-45 dBc

Spurious Residual Responses: ≤-90 dBm, ≥10 MHz

≤-80 dBm, <10 MHz

(10 kHz RBW, pre-amp on)

Amplitude

Total Level Accuracy:

±1 dB typical (±1.5 dB max), ≥10 MHz to 3 GHz, ±2 dB typical <10 MHz for input signal levels ≥ −60 dBm, excluding input VSWR mismatch Measurement Range: +20 dBm to −135 dBm Input Attenuator Range: 0 to 51 dB,

selected manually or automatically coupled to the reference level. Resolution in 1 dB steps.

Displayed Average Noise Level (Input terminated, 0 dB atten.,

RMS detection, 100 Hz RBW): \leq -135 dBm, \geq 10 MHz (preamp on) \leq -115 dBm, <10 MHz (preamp on)

Dynamic Range: >65 dB, typical

Display Range: 1 to 15 dB/division, in 1 dB steps,

10 divisions displayed

Scale Units: dBm, dBV, dBmV, dBµV, V, W

RF Input VSWR: (with ≥20 dB attenuation), 1.5:1 typical, (10 MHz to 2.4 GHz)

General

Internal Trace Memory: 200 maximum Setup Storage: 15 test setups

Display: VGA Monochrome or VGA Color (option 3) with adjustable backlight Inputs and Outputs Ports:

RF Out: Type N, female, 50Ω

Maximum Input without Damage: +23 dBm, ± 50 VDC

RF In: Type N, female, 50Ω

Maximum Input without Damage: +43 dBm (peak), $\pm\,50\,\text{VDC}$

Serial Interface: RS-232 9 pin D-sub, three wire serial

Electromagnetic Compatibility: Meets European community requirements

for CE marking

Safety: Conforms to EN 61010-1 for Class 1 portable equipment

Temperature:

Operating: -10°C to 55°C, humidity 85% or less

Non-operating: -51°C to $+71^{\circ}\text{C}$ (Recommend the battery be stored separately

between 0°C and 40°C for any prolonged storage period.)

Environmental: MIL-PRF-28800F Class 2

Power Supply:

External DC Input: +12.5 to +15 volts dc, 3A max Internal: NiMH battery: 10.8 volts, 1800 mAh

Dimensions

Size (W x H x D): 25.4 cm x 17.8 cm x 6.10 cm (10.0 in x 7.0 in x 2.4 in)

Weight: 2.14 kg (4.7 lbs.) includes battery, 2.28 kg (5 lbs) includes transmission measurement signal source

Option 3 - Color Display

High Resolution VGA: Recommended for indoor use only

Option 6 - Frequency Converter Control Module

Connector providing internal control signals to drive an external Anritsu frequency extension module

Option 10 – Bias Tee Specifications

Voltage: +18 Vdc

Current: 1 A peak 150 ms, 300 mA max steady state

Option 21 – Transmission Measurement Specificiations

Frequency Range: 25 MHz to 3 GHz Frequency Resolution: 10 Hz Output Power Level: –10 dBm typical Dynamic Range: 80 dB, 25 MHz to 1 GHz 60 dB, >1 GHz to 3 GHz

(when using dynamic attenuation)

Output Impedance: 50Ω

<u>Option 29 – Power Meter Specifications</u>

Frequency Range: 3 MHz to 3.0 GHz Measurement Range: -80 dBm to +20 dBm

(+80 dBm with 60 dB external attenuator)

Display Range: -80 dBm to +80 dBm

Offset Range: 0 to +60 dB

Accuracy**: ±1 dB typical (±1.5 dBm max), ≥10 MHz to 3 GHz

±2 dB typical, 3 MHz to <10 MHz

VSWR: 1.5:1 typical (P_{in} >-30 dBm, >10 MHz to 2.4 GHz) Maximum Power: +20 dBm (0.1W) without external attenuator

**(Excludes Input VSWR)

FCN4760 – Frequency Converter Specifications

Frequency

Frequency Range: 4.7 GHz to 6 GHz
Frequency Resolution: 10 Hz
Frequency Reference: Aging ±1 ppm/yr
Accuracy: ±2 ppm

SSB Phase Noise (6 GHz) at 30 kHz Offset: ≤-65 dBc/Hz

Spurious Responses Input Related: ≤–45 dBc Spurious Residual Responses: ≤–90 dBm

Amplitude:

Measurement Range: -40 dBm to -100 dBm Sensitivity (displayed average noise level): -100 dBm Accuracy: ±1.25 dB typical (±1.75 dB max.) Maximum Input Level without Damage: -5 dBm

General:

Input and Output Ports: RF In: Type N, female, 50Ω

RF Out (to MS2711D): Type N, male, 50Ω Communication Interface: Proprietary

Electromagnetic Compatibility: Meets European community requirements for CE marking

Safety: Conforms to EN 61010-1 for Class 1 portable equipment

Operating Temperature: –10°C to 50°C, humidity 85% or less –50°C to –80°C

Power Dissipation: 850 mW max

Dimensions:

Size (W x H x D): 6.6 cm x 10.9 cm x 3.3 cm (2.6 in. x 4.3 in. x 1.3 in.)

Weight: <0.45 kg (<1 lb.)

Ordering Information

Model: MS2711D - Handheld Spectrum Analyzer: 100 kHz to 3.0 GHz Standard Accessories Include

10580-00097 User's Guide Soft Carrying Case AC - DC Adapter

Automotive Cigarette Lighter/12 Volt DC Adapter

One Year Warranty

CD ROM containing Handheld Software Tools

Serial Interface Cable Rechargeable battery, NiMH

Options

Option 3 Color display

Option 6 Frequency converter controller module

Option 10 Bias Tee (built-in)

Option 21 Transmission Measurement

Option 29 Power Meter

Optional Accessories

FCN4760 Frequency Converter, 4.7 to 6.0 GHz

42N50A-30 30 dB, 50 Watt, Bi-directional, DC to 18 GHz, N(m)

to N(f) Attenuator

34NN50A Precision Adapter, DC to 18 GHz, 50Ω , N(m) to N(m) 34NFNF50C Precision Adapter, DC to 18 GHz, 50Ω , N(f) to N(f) 15NN50-1.5C Test port cable armored, 1.5 meter, N(m) to N(m), 6 GHz 15NN50-3.0C Test port cable armored, 3.0 meter, N(m) to N(m), 6 GHz 15NN50-5.0C Test port cable armored, 5.0 meter, N(m) to N(m), 6 GHz

15NNF50-1.5C Test port cable armored, 1.5 meter, N(m) to N(f), 6 GHz 15NNF50-3.0C Test port cable armored, 3.0 meter, N(m) to N(f), 6 GHz 15NNF50-5.0C Test port cable armored, 5.0 meter, N(m) to N(f), 6 GHz 15ND50-1.5C Test port cable armored, 1.5 meter, N(m) to 7/16 DIN(m),

15NDF50-1.5C Test port cable armored, 1.5 meter, N(m) to 7/16 DIN(f),

510-90 Adapter, 7/16 DIN (f) to N(m), DC to 7.5 GHz, 50Ω 510-91 Adapter, 7/16 DIN (f)-N(f), DC to 7.5 GHz, 50Ω 510-92 Adapter, 7/16 DIN (m)-N(m), DC to 7.5 GHz, 50Ω 510-93 Adapter, 7/16 DIN(m)-N(f), DC to 7.5 GHz, 50Ω

510-96 Adapter 7/16 DIN (m) to 7/16 DIN (m), DC to 7.5 GHz, 50Ω

1030-86 Band Pass Filter, 800 MHz band, 806-869 MHz.

Loss = 1.7 dB, N(m)-SMA(f)

1030-87 Band Pass Filter, 900 MHz band, 902-960 MHz,

Loss = 1.7 dB, N(m)-SMA(f)

1030-88 Band Pass Filter, 1900 MHz band, 1.85-1.99 GHz,

Loss = 1.8 dB, N(m)-SMA(f)

Band Pass Filter, 2400 MHz band, 2.4-2.5 GHz, 1030-89

Loss = 1.9 dB, N(m)-SMA(f)

510-97 Adapter 7/16 DIN (f) to 7/16 DIN (f), 7.5 GHz

48258 Spare soft carrying case 40-163 Spare AC/DC adapter

806-62 Spare automotive cigarette lighter/12 Volt DC adapter

800-441 Spare serial interface cable

Transit case for Anritsu Handheld Spectrum Analyzer 760-229

2300-347 Anritsu Handheld Software Tools

10580-00097 Anritsu HHSA User's Guide, Model MS2711D (spare) Anritsu HHSA Programming Manual, Model MS2711D 10580-00098

10580-00099 Anritsu HHSA Maintenance Manual, Model MS2711D

633-27 Rechargeable battery, NiMH 551-1691 USB to Serial adapter

70-28 Headset

2000-1029 Battery charger, NiMH with universal power supply 2000-1030 Portable antenna, 50Ω, SMA(m) 1.71-1.88 GHz

2000-1031 Portable antenna, 50Ω , SMA(m) 1.85-1.99 GHz 2000-1032 Portable antenna, 50Ω, SMA(m) 2.4-2.5 GHz 2000-1035 Portable antenna, 50Ω, SMA(m) 896-941 MHz

2000-1200 Portable antenna, 50Ω, SMA(m) 806-869 MHz

Printer

2000-1217

2000-1216

HP DeskJet 450 printer Includes: interface cable. 2000-1214 black print cartridge, and US power cable 2000-753 Spare serial-to-parallel converter cable 2000-663 Power cable (Europe) for DeskJet printer 2000-664 Power cable (Australia) for DeskJet printer 2000-1218 Power cable (UK) for DeskJet printer 2000-667 Power cable (So. Africa) for DeskJet printer

Rechargeable battery for DeskJet 450 printer

Black print cartridge for DeskJet 450 printer

SALES CENTERS:

United States (800) ANRITSU Canada (800) ANRITSU South America 55 (21) 2527-6922

Europe 44 (0) 1582-433433 Japan 81 (46) 223-1111 Asia-Pacific (65) 6282-2400 Microwave Measurements Division 490 Jarvis Drive, Morgan Hill, CA 95037-2809 http://www.us.anritsu.com







